ANNUAL MEETING

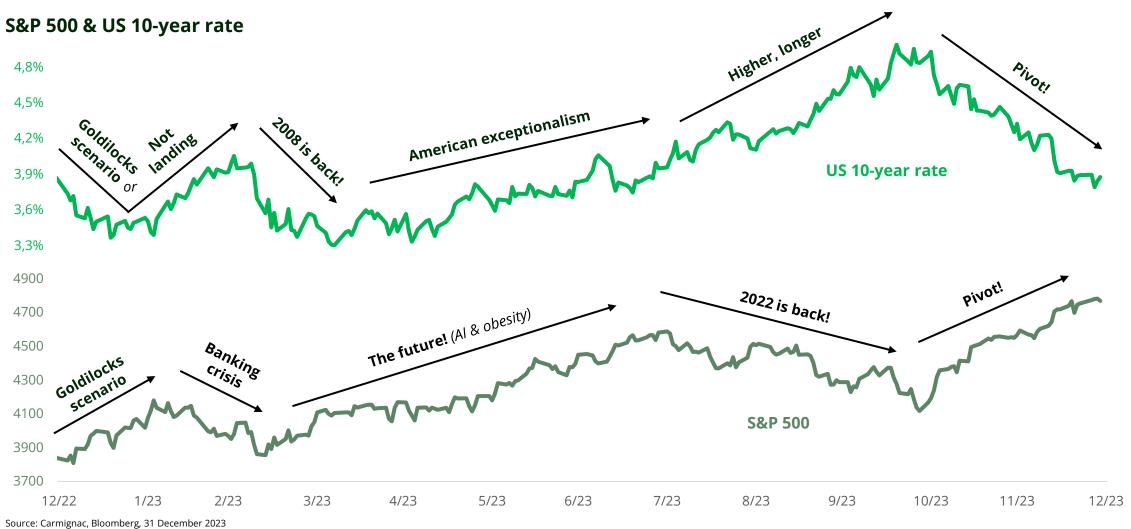
JANUARY 2024



OUR MACROECONOMIC Scenario

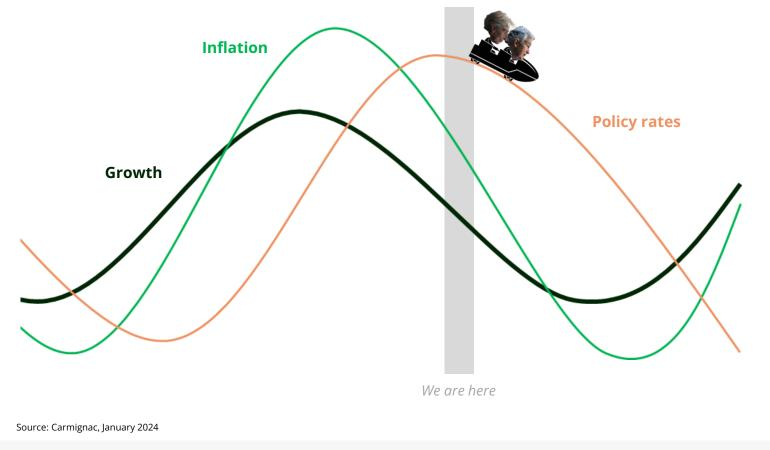


REVIEW OF 2023



THE CYCLE IS BACK

The correlation between the economic cycle, inflation and monetary policy






KEY TAKEAWAYS

The cycle is back:



After the economic slowdown



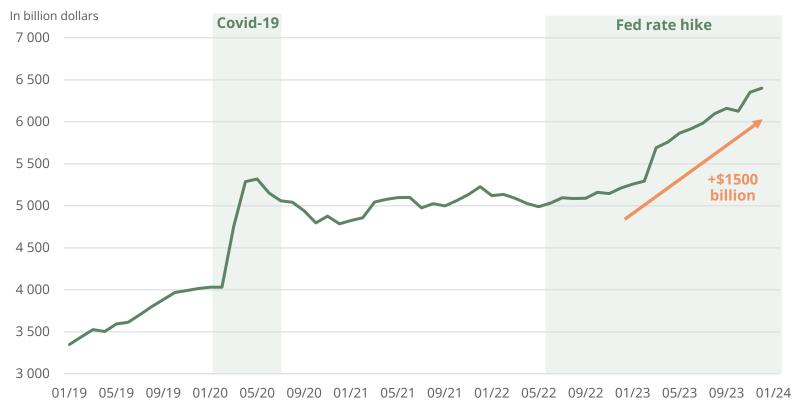
Then came disinflation



Which allows rate cuts

THE FALL IN SHORT-TERM RATES WILL DRAIN MONEY MARKET FUNDS

Total assets of US money market funds





KEY TAKEAWAYS

Disinflation

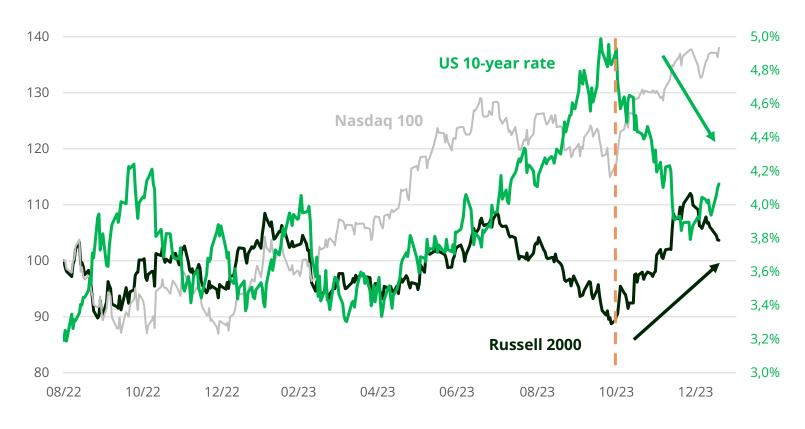
유 Rate cuts 다 Portfolio reallocation

A perfect recipe for risky assets ?

Source: Carmignac, St Louis Fed, January 2024

MARKET SET TO BROADEN

US bond interest rates and equity markets





KEY TAKEAWAYS

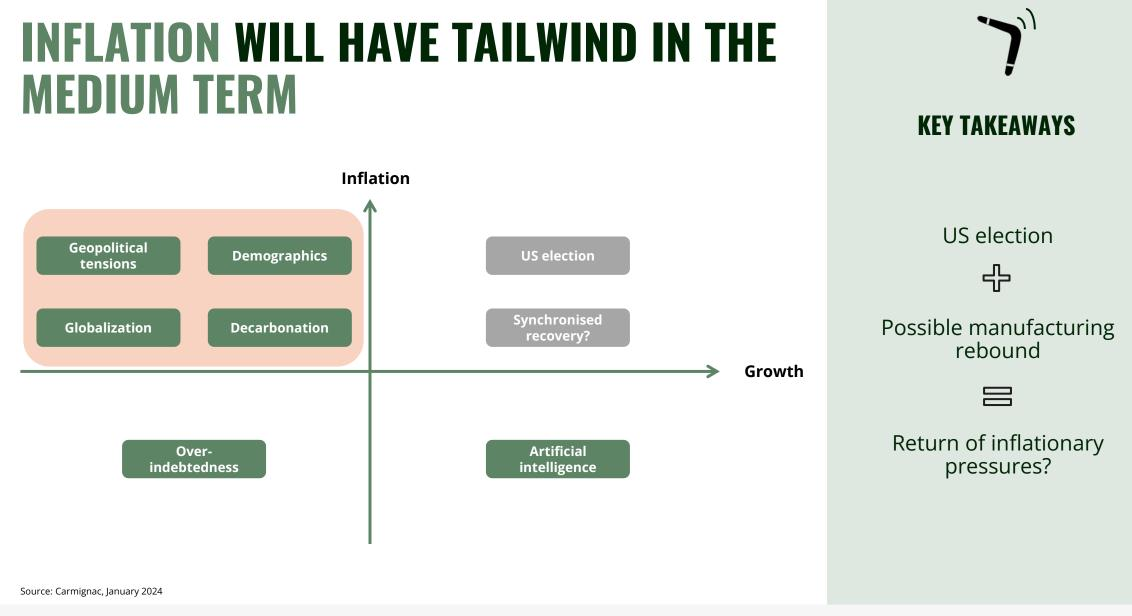
Lower rates should benefit equity markets

Growth stocks should continue to perform well

Beware of an "excessively" resilient U.S. economy

Source: Carmignac, Bloomberg, January 2024

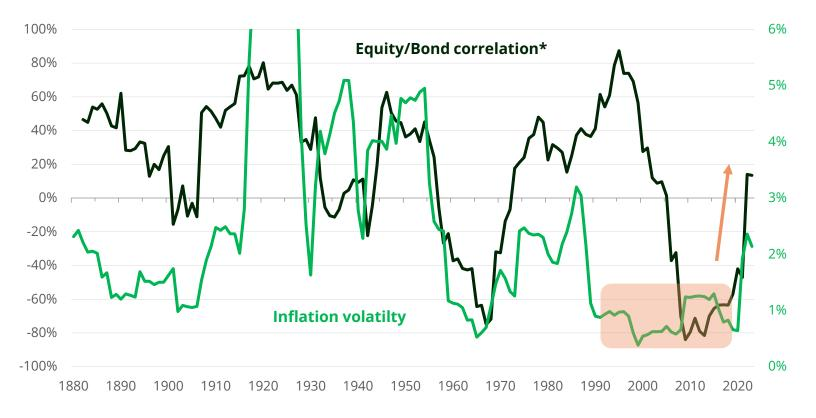






EQUITY/BOND CORRELATON FOR WORSE OR FOR BETTER

Equity/Bond correlation (10 years) and inflation volatility



ÕD

KEY TAKEAWAYS

It is important to identify cycle reversals

More than inflation, let's look at its fluctuations

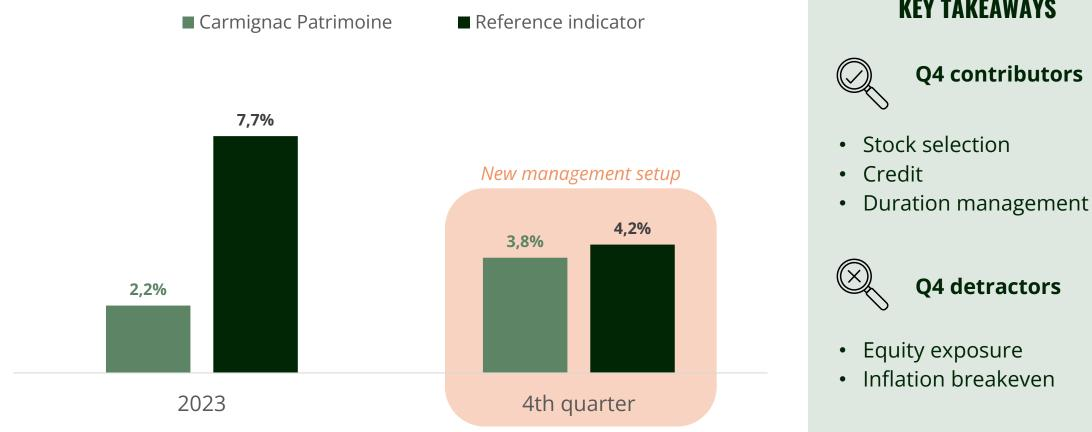
Need flexibility to adjust exposure

*10 years, in the United States Source: Carmignac, Bloomberg, January 2024

CARMIGNAC PATRIMOINE VIEWS



CARMIGNAC PATRIMOINE IN 2023



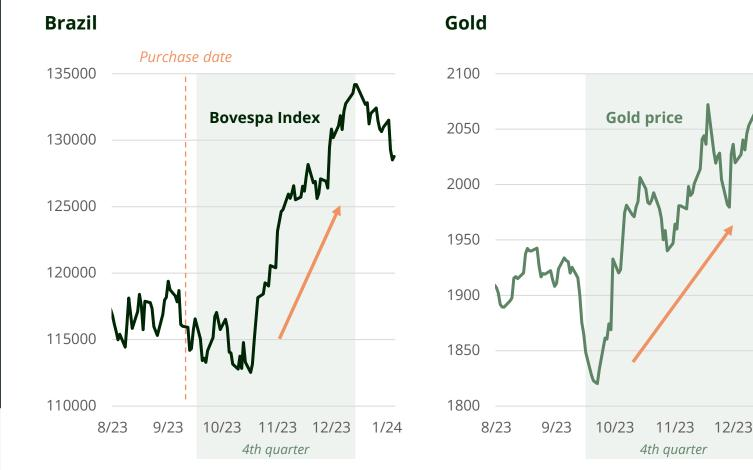
Past performance is not necessarily indicative of future performance. Performance is net of fees (excluding applicable entry fees, which is retained by the distributor). *Reference indicator: 40% MSCI AC World NR (USD) (net dividends reinvested), 40% ICE BofA Global Government Index (USD) (coupons reinvested), 20% ESTER capitalized. Please refer to the fund slide in the appendix to this document. Source: Carmignac, Bloomberg, 31/12/2023

(C) CARMIGNAC

KEY TAKEAWAYS

10

MACROECONOMIC OPPORTUNITIES



KEY TAKEAWAYS

Diversification of our exposures in Q4:

- Brazil : Valuation, commodities and politics
- Gold :

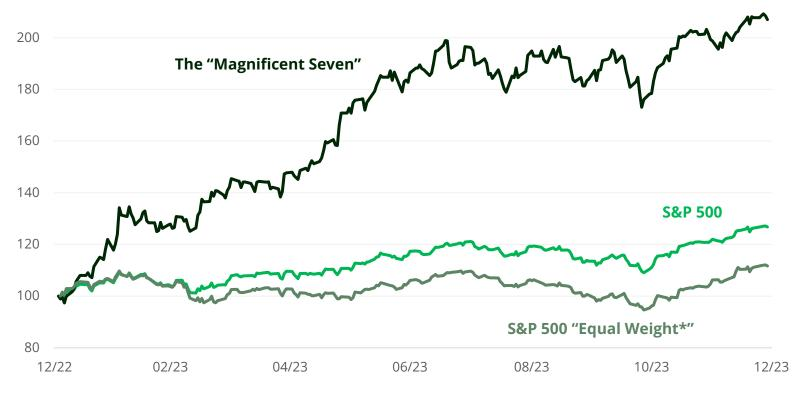
1/24

Geopolitical risk, correlation with real rates and foreign exchange reserves

The reference to certain securities or financial instruments is given by way of illustration to highlight certain securities that are or have been present in the portfolios of the Funds in the Carmignac range. It is not intended to promote direct investment in these instruments and does not constitute investment advice. The Management Company is not prohibited from trading in these instruments prior to the publication of this communication. The portfolios of the Carmignac Funds are subject to change at any time. Source: Carmignac, Bloomberg, 18/01/2024

2023: A CONCENTRATED MARKET

US equity indices performance in 2023





KEY TAKEAWAYS

"Magnificent Seven": 70% of the S&P 500's 2023 performance

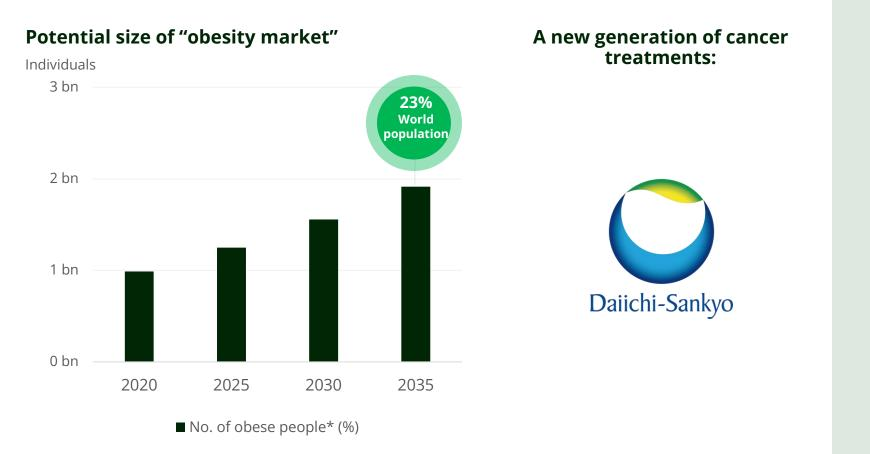
Hot topics of the year:

- Artificial intelligence
- Weight loss drugs

*Each share is equally weighted, regardless of market capitalization. Source: Carmignac, Bloomberg, January 2024

PROFESSIONALS ONLY

INNOVATION IN HEALTHCARE



Trademarks and logos imply no affiliation with or endorsement by the respective entities. The reference to certain securities or financial instruments is given by way of illustration to highlight certain securities that are or have been present in the portfolios of the Funds in the Carmignac range. It is not intended to promote direct investment in these instruments and does not constitute investment advice. The Management Company is not prohibited from trading in these instruments prior to the publication of this communication. The portfolios of the Carmignac Funds are subject to change at any time. Source: Carmignac, World obesity day, January 2024

KEY TAKEAWAYS

Weight loss drugs

Cancer treatments

ARTIFICIAL INTELLIGENCE: CAPITALIZE ON REVENUE OPPORTUNITIES

Semiconductor market size forecast

In billion dollars





"A quarter of global CEOs expect the deployment of generative artificial intelligence to lead to headcount reductions of at least 5% in 2024."

FT, World Economic Forum in Davos



KEY TAKEAWAYS

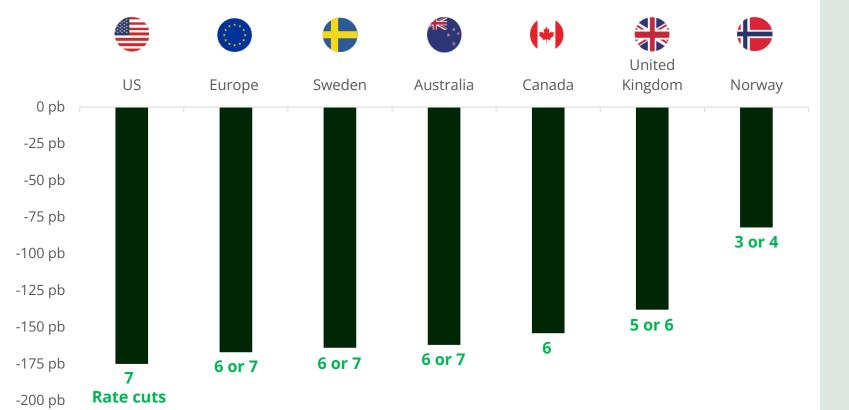
Beyond the "Magnificent Seven":

- Semiconductors
- Digital advertising

* Source: Carmignac, Bloomberg, Financial Times, January 2024

2024: THE YEAR OF THE PIVOT

Expected rate cuts over the year



KEY TAKEAWAYS

A synchronous rate-cutting cycle

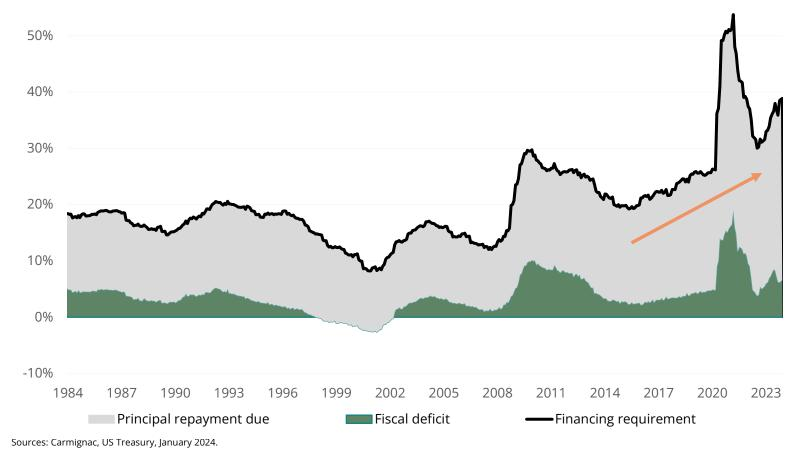
But largely anticipated

Prompting to be cautious

Bp: basis point Source: Carmignac, Bloomberg, 18/01/2024

PRESSURE TO COME ON LONG END OF THE CURVE

US government borrowing requirement (as % of GDP)





KEY TAKEAWAYS

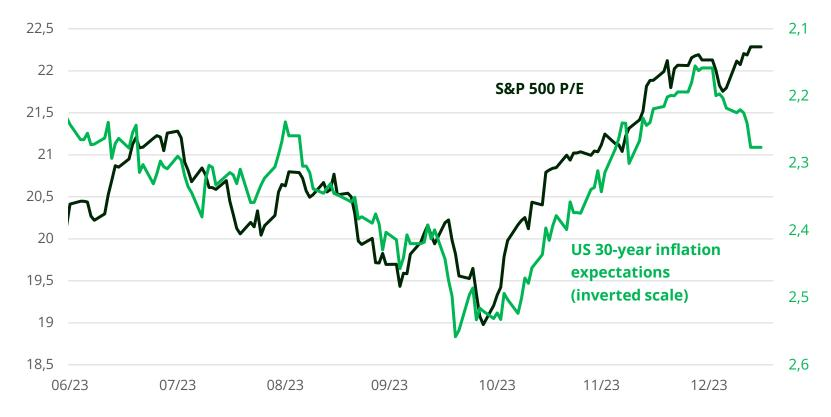
The rise in bond issuance

Favours steepening yield curves strategies

C CARMIGNAC

THE RISK OF INFLATION

Relationship between inflation expectations and valuations in the United States



TO REMEMBER

A return to inflation would weigh on valuations

Relevant protection :

- Inflation expectations
- Sector diversification

*Each share is weighted equally, regardless of market capitalisation. P/E = Price-earning ratio. Source: Carmignac, Bloomberg, January 2024

OPPORTUNITIES WITHIN CREDIT

12 months rolling return for financial subordinated debt (in %)





KEY TAKEAWAYS

Attractive carry through :

• Financial subordinated debt

- Credit selection
- CLOs

Source: ICE Bank of America – COCO index, Bloomberg, January 2024.

C CARMIGNAC

PROFESSIONALS ONLY

OUR PERFORMANCE DRIVERS



KEY TAKEAWAYS

İfati

Net equity exposure

40%

Yield to maturity of Fixed Income bucket

5.9%

Modified duration

1.3

EQUITY	Artificial Intelligence Healthcare Gold	Consumer goods Healthcare	Directional	Financials Brazil Technology in Asia
FIXED INCOME & CURRENCY	Real rates Steepening Inflation breakeven	Credit Inflation breakeven	Negative duration	Commodity producers Net short position on Yuan

Past performance is not necessarily indicative of future performance. Returns may increase or decrease due to exchange rate fluctuations. Performance is net of fees (excluding the applicable entry fees acquired to the distributor). Portfolios are subject to change at any time. The reference to certain securities or financial instruments is given by way of illustration to highlight certain securities that are or have been present in the portfolios of the Funds in the Carmignac range. It is not intended to promote direct investment in these instruments and does not constitute investment advice. The Management Company is not prohibited from trading in these instruments prior to the publication of this communication. The portfolios of the Carmignac Funds are subject to change at any time. Source: Carmignac, Bloomberg, January 2024

THE DEBATE



CREDIT MARKETS

by Pierre Verlé



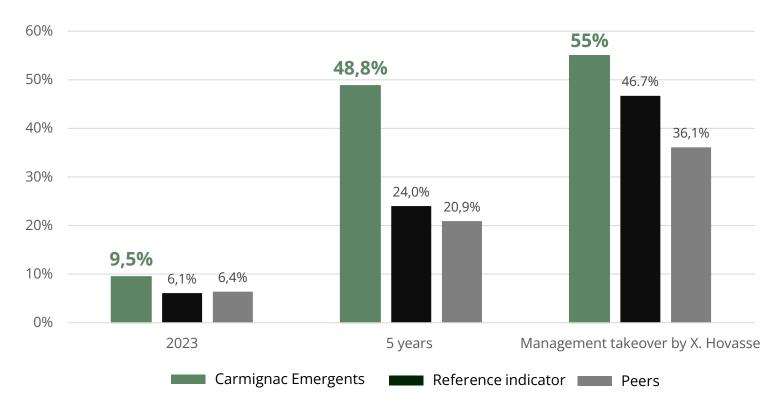
EMERGING MARKETS

by Xavier Hovasse

PROFESSIONALS ONLY

A SOLID TRACK RECORD

Cumulative performance of Carmignac Emergents A EUR Acc



KEY TAKEAWAYS

Carmignac Emergents :

- **8%** annualised performance over 5 years
- **5TH PERCENTILE** for its 5year performance
- **1ST DECILE** for its performance since the takeover by X. Hovasse (2015)

A EUR Acc share, isin FR0010149302, Reference indicator: MSCI EM (USD) (Net dividends reinvested), Morningstar category: Emerging Global Equities; Management taken over by X. Hovasse: January 2015. Performance is net of fees (except for any entry fees charged by the distributor). Past performance is not necessarily indicative of future performance. Please refer to the fund slide in the appendix to this document. Source : Carmignac, © 2024 Morningstar, Inc , 31/12/2023.

A SOLID TRACK RECORD ACROSS THE CREDIT RANGE

Performance since fund launch

	Launch date	Fund	Excess return	Yield to worst EUR
CARMIGNAC CREDIT 2025 <i>A EUR Acc</i>	30/10/2020	+4.3 %	-	5.7 %
CARMIGNAC CREDIT 2027 <i>A EUR Acc</i>	30/06/2022	+14.0 %	-	6.1 %
CARMIGNAC CREDIT 2029 <i>A EUR Acc</i>	20/10/2023	-	-	<i>6.3</i> %
CARMIGNAC P. CREDIT A EUR Acc	31/07/2017	+36.9 %	+33.1 %	7.1 %

Source: Carmignac. 31/12/2023.

(C) CARMIGNAC

Reference indicator of Carmignac Portfolio Credit: 75% ICE BofA Euro Corporate Index and 25% ICE BofA Euro High Yield. Please refer to the respective fund slide in the appendix to this document. Performance is net of fees (excluding any entry fees deducted by the distributor). Past performance is not necessarily indicative of future performance. Please refer to the respective fund slide in the appendix to this document. Yield to Worst (EUR): This is the lowest actuarial rate of return in euros (including the cost of hedging the investment currencies and before management fees) calculated on the basis of all the redemption assumptions for the bonds in the portfolio.

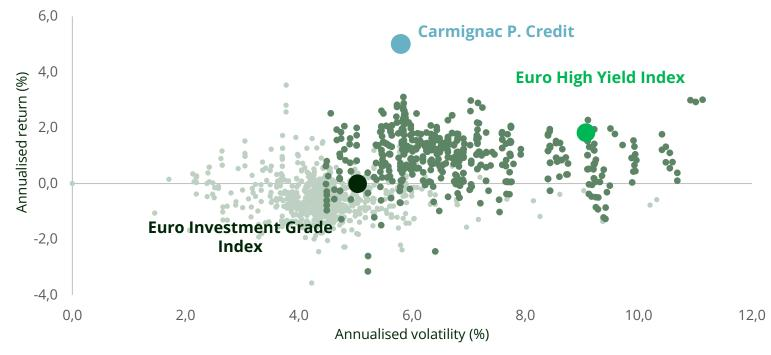
KEY TAKEAWAYS

Attractive performance in different market environments thanks to :

- A flexible approach
- Access to the entire credit spectrum
- Diversity of performance drivers

CONVICTION-BASED MANAGEMENT: COMBINING THE BEST OF BOTH WORLDS

Comparison of Carmignac P. Credit since launch with both the Morningstar Corporate IG and HY categories (31/07/2017 – 31/12/2023)



Sources: Carmignac, Morningstar Direct: 2024 Morningstar, Inc - All rights reserved. Data in EUR at the end of December 2023, using daily steps. ¹Launched on 31 July 2017. A EUR Acc ISIN: LU1623762843. ²On 23/01/2024. Reference indicator: ³75% ICE BofA Euro Corporate Index and 25% ICE BofA Euro High Yield. Performance is net of fees (excluding any entry fees charged by the distributor). Past performance is not necessarily indicative of future performance.

KEY TAKEAWAYS

Carmignac P. Credit relative calendar performances³

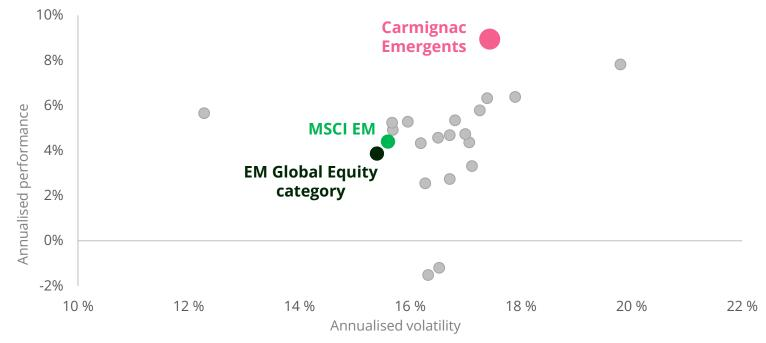
2017 ¹	+0.66%
2018	+3.44%
2019	+13.43%
2020	+7.59%
2021	+2.90%
2022	+0.30%
2023	+1.58%
YTD 2024 ²	+0.76%

A maximum drawdown lower than :

- 57% of IG EUR funds
- 72% of EUR HY funds

AN ASYMMETRIC RISK/RETURN PROFILE

Comparison of Carmignac Emergents with the 20 largest active funds in its Morningstar category (over 5 years)



A EUR Acc share, isin FR0010149302, Reference indicator: MSCI EM (USD) (Net dividends reinvested), Morningstar Category: Emerging Global Equities Source: Carmignac, Morningstar, 31/12/2023 . 2024 Morningstar, Inc - All rights reserved. Daily returns to the end of December 2023. Performance is net of fees (with the exception of any entry fees charged by the distributor). Past performance is not necessarily indicative of future performance.

KEY TAKEAWAYS

Over 5 years, **the fund has fallen by an average of 6% less than** its reference indicator MSCI Emerging Markets during periods of market downturn

On the contrary, it **appreciates by an average of 11% more** during bull markets

PROFESSIONALS ONLY

OUR MAIN INVESTMENT THEMES



CARMIGNAC EMERGENTS


44,5% Expected earnings growth over the next 12 months

Return on equity

Net debt to market capitalisation

Source: Carmignac, Bloomberg, 15/01/2024. The reference to certain securities or financial instruments is given by way of illustration to highlight certain securities that are or have been present in the prot intended to promote direct investment in these instruments and does not constitute investment advice. The Management Company is not prohibited from trading in these instruments prior to the the Carmignac Funds are subject to change at any time. Trademarks and logos do not imply affiliation or endorsement. Past performance is not necessarily indicative of future performance. The portfo

OUR MAIN INVESTMENT THEMES



Source: Carmignac. 19/01/2024. The reference to certain securities or financial instruments is given by way of illustration to highlight certain securities that are or have been present in the portfolios of the Funds in the Carmignac range. It is not intended to promote direct investment in these instruments and does not constitute investment advice. The Management Company is not prohibited from trading in these instruments prior to the publication of this communication. The portfolios of the Carmignac Funds are subject to change at any time. Trademarks and logos do not imply affiliation or endorsement. Past performance is not necessarily indicative of future performance. The portfolio is subject to change without notice. Yield to Worst (EUR): This is the lowest actuarial rate of return in euros (including the cost of hedging investment currencies and before management fees) calculated on the basis of all the redemption assumptions for the bonds in the portfolio.

CREDIT RANGE

Yield to Worst & Rating :

Carmignac Credit 2025 **5.7% | BBB+**

Carmignac Credit 2027 **6.1% | BBB**

Carmignac Credit 2029 **6.3% | BBB**

Carmignac P. Credit 7.1% | BB+

Currency risk: 100% EUR

CREDIT MARKETS

Performance: flexible style and diversity of performance drivers

Risks: diversification and opportunistic management are the best defence against increasing defaults

Performance drivers: High carry, structural themes and specific situations

3

EMERGING MARKETS

Performance: quality of stock selection and SRI approach

Risks: Geopolitical risks exist, but can be mitigated with discipline and rigour

Performance drivers: India, Latin America and Asian Tech

3

MAIN RISKS OF CARMIGNAC PATRIMOINE

Equity

The Fund may be affected by stock price variations, the scale of which is dependent on external factors, stock trading volumes or market capitalization.

Interest rates

Interest rate risk results in a decline in the net asset value in the event of changes in interest rates.

Credit

Credit risk is the risk that the issuer may default.

Currency

Currency risk is linked to exposure to a currency other than the Fund's valuation currency, either through direct investment or the use of forward financial instruments.

The Fund presents a risk of loss of capital.





Recommended

minimum investment

PERFORMANCE CARMIGNAC PATRIMOINE - A EUR ACC

Calendar performance

	Funds	Benchmark ⁽¹⁾
2014	+8,8%	+16,0%
2015	+0,7%	+8,4%
2016	+3,9%	+8,1%
2017	+0,1%	+1,5%
2018	-11,3%	-0,1%
2019	+10,6%	+18,2%
2020	+12,4%	+5,2%
2021	-0,9%	+13,3%
2022	-9,4%	+10,3%
2023	+2,2%	+7,7%

Annualised performance

	Funds	Benchmark ⁽¹⁾
3 years	-2,82%	+3,10%
5 years	+2,67%	+6,38%
10 years	+1,43%	+6,49%
Since launch ⁽²⁾	+6,5%	+5,7%

COMPOSITION OF COSTS CARMIGNAC PATRIMOINE

ISIN Code - FR0010135103

Incidental costs ta 1 year	aken under specific conditions	
Entry costs	4.00% of the amount you pay in when entering this investment. This is the most you will be charged. Carmignac Gestion does't charge any entry fee. The person selling you the product will inform you of the actual charge.	
Exit costs	We do not charge any exit fees for this product.	
Recurring costs le	evied each year	
Management fees and other administrative or operating costs	1.51% of the value of your investment per year. This estimate is based on actual costs over the past year	
Transaction cost	0.73% of the value of your investment per annum. This is an estimate of the costs incurred when we buy and sell the investments underlying the product. The actual amount varies depending on how much we buy and sell.	
Ancillary costs l	evied under certain conditions	
Performance fees	20.00% max of the outperformance once performance since the start of the year exceeds that of the reference indicator, even if negative, and if no past underperformance still needs to be offset. The actual amount will vary depending on how well your	

investment performs. The estimate of aggregated costs above

includes the average for the last five years.

*Source: Carmignac, 31/12/2023. KID (Key Information Document) risk scale. Risk 1 does not mean a risk-free investment. This indicator may change over time. **SFDR (Sustainable Finance Disclosure Regulation) 2019/2088. For more information, visit: https://eur-lex.europa.eu/eli/reg/2019/2088/oj?locale=fr.

3YEARS

(1) Benchmark index: 40% MSCI AC World NR (USD) (net dividends reinvested), 40% ICE BofA Global Government Index (USD) (coupons reinvested), 20% capitalised ESTER. Rebalanced quarterly. (2) Launch of the Fund: 07/11/1989

Source: Carmignac at 31/12/2023. Past performance is no guarantee of future performance. They are net of fees (excluding any entry fees applied by the distributor).

Carmignac

MAIN RISKS OF CARMIGNAC EMERGENTS

Equity

The Fund may be affected by stock price variations, the scale of which is dependent on external factors, stock trading volumes or market capitalization.

Emerging markets

Operating conditions and supervision in "emerging" markets may deviate from the standards prevailing on the large international exchanges and have an impact on prices of listed instruments in which the Fund may invest.

Currency

Currency risk is linked to exposure to a currency other than the Fund's valuation currency, either through direct investment or the use of forward financial instruments.

Discretionary management

Anticipations of financial market changes made by the Management Company have a direct effect on the Fund's performance, which depends on the stocks selected.

The Fund presents a risk of loss of capital.



SFDR Fund Classification**	ARTICLE 9
Recommende minimum investmer horizor	t (5 years

PERFORMANCE CARMIGNAC EMERGENTS - A EUR ACC

Calendar performance

	Funds	Benchmark ⁽¹⁾
2014	+5,76%	+11,38%
2015	+5,15%	-5,23%
2016	+1,39%	+14,51%
2017	+18,84%	+20,59%
2018	-18,60%	-10,27%
2019	+24,73%	+20,61%
2020	+44,66%	+8,54%
2021	-10,73%	+4,86%
2022	-15,63%	-14,85%
2023	9,51%	+6,11%

Annualised performance

	Funds	Benchmark ⁽¹⁾
3 years	-2,15%	-0,85%
5 years	+8,21%	+3,26%
10 years	+4,56%	+3,99%
Since launch ⁽²⁾	+7,67%	+3,66%

COMPOSITION OF COSTS CARMIGNAC EMERGENTS

ISIN Code - FR0010149302

Ongoing costs taken each year			
Entry costs	4.00% of the amount you pay in when entering this investment. This is the most you will be charged. Carmignac Gestion does't charge any entry fee. The person selling you the product will inform you of the actual charge.		
Exit costs	We do not charge any exit fees for this product.		
Recurring costs l	evied each year		
Management fees and other administrative or operating costs	1.54% of the value of your investment per year. This estimate is based on actual costs over the past year		
Transaction cost	1.09% of the value of your investment per year. This is an estimate of the costs incurred when we buy and sell the investments underlying the product. The actual amount varies depending on the quantity we buy and sell.		
Incidental costs t	aken under specific conditions		
Performance fees	20.00% max of the outperformance once performance since the start of the year exceeds that of the reference indicator, even if negative, and if no past underperformance still needs to be offset. The actual amount will vary depending on how well your investment performs. The estimate of aggregated costs above		

includes the average for the last five years.

*Source: Carmignac, 31/12/2023. KID (Key Information Document) risk scale. Risk 1 does not mean a risk-free investment. This indicator may change over time.

**SFDR (Sustainable Finance Disclosure Regulation) 2019/2088. For more information, visit: https://eur-lex.europa.eu/eli/reg/2019/2088/oj?locale=fr.

(1) Benchmark index: 40% MSCI AC World NR (USD) (net dividends reinvested), 40% ICE BofA Global Government Index (USD) (coupons reinvested), 20% capitalised ESTER. Rebalanced quarterly. (2) Fund launched: 31/01/1997 Source: Carmignac at 31/12/2023. Past performance is no guarantee of future performance. They are net of fees (excluding any entry fees applied by the distributor).



MAIN RISKS OF CARMIGNAC PORTFOLIO CREDIT

Discretionary management

Anticipations of financial market changes made by the Management Company have a direct effect on the Fund's performance, which depends on the stocks selected.

Interest rates

Interest rate risk results in a decline in the net asset value in the event of changes in interest rates.

Credit

Credit risk is the risk that the issuer may default.

Liquidity

Temporary market distortions may have an impact on the pricing conditions under which the Fund might be caused to liquidate, initiate or modify its positions

The Fund presents a risk of loss of capital.





horizon:

PERFORMANCE CARMIGNAC P. CREDIT - A EUR ACC

Calendar performance

	Funds	Benchmark ⁽¹⁾
2018	+1,69%	-1,74%
2019	+20,93%	+7,50%
2020	+10,39%	+2,80%
2021	+2,96%	+0,06%
2022	-13,01%	-13,31%
2023	+10,58%	+9,00%

Annualised performance

	Funds	Benchmark ⁽¹⁾
3 years	-0,69%	-3,07%
5 years	+4,15%	-0,47%
Since launch ⁽²⁾	+4,14%	-0,30%

COMPOSITION OF COSTS CARMIGNAC P. CREDIT

ISIN Code - LU1623762843

Ongoing costs taken each year		
Entry costs	4.00% of the amount you pay in when entering this investment. This is the most you will be charged. The person selling you the product will inform you of the actual charge.	
Exit costs	We do not charge an exit fee for this product.	
Ongoing costs ta	ken each year	
Management fees and other administrative or operating costs	1.21% of the value of your investment per year. This estimate is based on actual costs over the past year.	
Transaction cost	1.22% of the value of your investment per year. This is an estimate of the costs incurred when we buy and sell the investments underlying the product. The actual amount varies depending on the quantity we buy and sell.	
Incidental costs taken under specific conditions		
Performance fees	20.00% when the share class overperforms the Reference indicator during the performance period. It will be payable also in case the share class has overperformed the reference indicator but had a negative performance. Underperformance is clawed back for 5 years. The actual amount will vary depending on how well your investment performs. The aggregated cost estimation above includes the average over the last 5 years, or since the product creation if it is less than 5 years.	

*Source: Carmignac, 31/12/2023. KID (Key Information Document) risk scale. Risk 1 does not mean a risk-free investment. This indicator may change over time.

**SFDR (Sustainable Finance Disclosure Regulation) 2019/2088. For more information, visit: https://eur-lex.europa.eu/eli/reg/2019/2088/oj?locale=fr.

(1) Benchmark index: 40% MSCI AC World NR (USD) (net dividends reinvested), 40% ICE BofA Global Government Index (USD) (coupons reinvested), 20% capitalised ESTER. Rebalanced quarterly. (2) Launch of the Fund: 31/07/2017 Source: Carmignac at 31/12/2023. Past performance is no guarantee of future performance. They are net of fees (excluding any entry fees applied by the distributor).



MAIN RISKS OF CARMIGNAC CREDIT 2025

Discretionary management

Anticipations of financial market changes made by the Management Company have a direct effect on the Fund's performance, which depends on the stocks selected.

Interest rates

Interest rate risk results in a decline in the net asset value in the event of changes in interest rates.

Credit

Credit risk is the risk that the issuer may default.

Liquidity

Temporary market distortions may have an impact on the pricing conditions under which the Fund might be caused to liquidate, initiate or modify its positions

The Fund presents a risk of loss of capital.



PERFORMANCE CARMIGNAC CREDIT 2025 - A EUR ACC

Calendar performance

	Funds	Benchmark ⁽¹⁾
2021	+3,33%	
2022	-13,70%	
2023	+10,16%	

Annualised performance

	Funds	Benchmark ⁽¹⁾
Since launch ⁽²⁾	-0,22%	

COMPOSITION OF COSTS CARMIGNAC CREDIT 2025

ISIN Code - FR0013515970

One-off costs up	One-off costs upon entry or exit	
Entry costs	1.00% of the amount you pay in when entering this investment. This is the most you will be charged. The person selling you the product will inform you of the actual charge.	
Exit costs	We do not charge any exit fees for this product.	
Ongoing costs ta	ken each year	
Management fees and other administrative or operating costs	0.95% of the value of your investment per year. This estimate is based on actual costs over the past year.	
Transaction cost	0.18% of the value of your investment per year. This is an estimate of the costs incurred when we buy and sell the investments underlying the product. The actual amount varies depending on the quantity we buy and sell.	
Incidental costs	Incidental costs taken under specific conditions	
Performance fees	No performance fee is charged for this product	

*Source: Carmignac, 31/12/2023. KID (Key Information Document) risk scale. Risk 1 does not mean a risk-free investment. This indicator may change over time.

**SFDR (Sustainable Finance Disclosure Regulation) 2019/2088. For more information, visit: https://eur-lex.europa.eu/eli/reg/2019/2088/oj?locale=fr.

(1) Benchmark index: 40% MSCI AC World NR (USD) (net dividends reinvested), 40% ICE BofA Global Government Index (USD) (coupons reinvested), 20% capitalised ESTER. Rebalanced quarterly. (2) Launch of the Fund: 30/10/2020 Source: Carmignac at 31/12/2023. Past performance is no guarantee of future performance. They are net of fees (excluding any entry fees applied by the distributor).

MAIN RISKS OF CARMIGNAC CREDIT 2027

Discretionary management

Anticipations of financial market changes made by the Management Company have a direct effect on the Fund's performance, which depends on the stocks selected.

Interest rates

Interest rate risk results in a decline in the net asset value in the event of changes in interest rates.

Credit

Credit risk is the risk that the issuer may default.

Liquidity

Temporary market distortions may have an impact on the pricing conditions under which the Fund might be caused to liquidate, initiate or modify its positions

The Fund presents a risk of loss of capital.



PERFORMANCE CARMIGNAC CREDIT 2027 - A EUR ACC

Calendar performarce Funds Benchmark⁽¹⁾ 2023 +12,76% Annualised performance Funds Benchmark⁽¹⁾ Since inception⁽²⁾ +6,32% Each mark

COMPOSITION OF COSTS CARMIGNAC CREDIT 2027

ISIN Code - FR00140081Y1

One-off costs upon entry or exit	
Entry costs	1.00% of the amount you pay in when entering this investment. This is the most you will be charged. The person selling you the product will inform you of the actual charge.
Exit costs	We do not charge any exit fees for this product.
Ongoing costs ta	ken each year
Management fees and other administrative or operating costs	1,04% of the value of your investment per year. This estimate is based on actual costs over the past year.
Transaction cost	0.16% of the value of your investment per year. This is an estimate of the costs incurred when we buy and sell the investments underlying the product. The actual amount varies depending on the quantity we buy and sell.
Incidental costs taken under specific conditions	
Performance fees	No performance fee is charged for this product

*Source: Carmignac, 31/12/2023. KID (Key Information Document) risk scale. Risk 1 does not mean a risk-free investment. This indicator may change over time.

**SFDR (Sustainable Finance Disclosure Regulation) 2019/2088. For more information, visit: https://eur-lex.europa.eu/eli/reg/2019/2088/oj?locale=fr.

(1) Benchmark index: 40% MSCI AC World NR (USD) (net dividends reinvested), 40% ICE BofA Global Government Index (USD) (coupons reinvested), 20% capitalised ESTER. Rebalanced quarterly. (2) Launch of the Fund: 03/05/2022. Source: Carmignac at 31/12/2023. Past performance is no guarantee of future performance. They are net of fees (excluding any entry fees applied by the distributor).

MAIN RISKS OF CARMIGNAC CREDIT 2029

Discretionary management

Anticipations of financial market changes made by the Management Company have a direct effect on the Fund's performance, which depends on the stocks selected.

Interest rates

Interest rate risk results in a decline in the net asset value in the event of changes in interest rates.

Credit

Credit risk is the risk that the issuer may default.

Liquidity

Temporary market distortions may have an impact on the pricing conditions under which the Fund might be caused to liquidate, initiate or modify its positions

The Fund presents a risk of loss of capital.



COMPOSITION OF COSTS CARMIGNAC CREDIT 2029

ISIN Code - FR001400KAV4

One-off costs upon entry or exit		
Entry costs	1.00% of the amount you pay in when entering this investment. This is the most you will be charged. The person selling you the product will inform you of the actual charge.	
Exit costs	We do not charge any exit fees for this product.	
Ongoing costs taken each year		
Management fees and other administrative or operating costs	1,14% of the value of your investment per year. This estimate is based on actual costs over the past year.	
Transaction cost	0.16% of the value of your investment per year. This is an estimate of the costs incurred when we buy and sell the investments underlying the product. The actual amount varies depending on the quantity we buy and sell.	
Incidental costs taken under specific conditions		
	Maximum 20,00% of the outperformance when the unit	

Performance fees Maximum 20,00% of the outperformance when the unit outperforms its annualised performance objective by 4.22% during the performance period. Any underperformance is recovered over 5 years. The actual amount will vary depending on how well your investment performs. The estimate of aggregated costs above includes the average for the last five years, or since the creation of the product if it is less than five years old.

*Source: Carmignac, 31/12/2023. KID (Key Information Document) risk scale. Risk 1 does not mean a risk-free investment. This indicator may change over time.

**SFDR (Sustainable Finance Disclosure Regulation) 2019/2088. For more information, visit: https://eur-lex.europa.eu/eli/reg/2019/2088/oj?locale=fr.

(1) Benchmark index: 40% MSCI AC World NR (USD) (net dividends reinvested), 40% ICE BofA Global Government Index (USD) (coupons reinvested), 20% capitalised ESTER. Rebalanced quarterly. (2) Launch of the Fund: 03/05/2022 Source: Carmignac at 31/12/2023. Past performance is no guarantee of future performance. They are net of fees (excluding any entry fees applied by the distributor).

DISCLAIMER

MARKETING COMMUNICATION. Please refer to the KID/prospectus of the Fund before making any final investment decisions. This document is intended for professional clients.

This document may not be reproduced, in whole or in part, without prior authorisation from the management company. It does not constitute a subscription offer, nor does it constitute investment advice. The information contained in this document may be partial information and may be modified without prior notice.

The Sustainable Finance Disclosure Regulation (SFDR) 2019/2088 is a European regulation that requires asset managers to classify their funds as either "Article 8" funds, which promote environmental and social characteristics, "Article 9" funds, which make sustainable investments with measurable objectives, or "Article 6" funds, which do not necessarily have a sustainability objective. For more information, please refer to https://eur-lex.europa.eu/eli/reg/2019/2088/oj. Morningstar Rating™: © 2023 Morningstar, Inc. All Rights Reserved. The information contained herein: is proprietary to Morningstar and/or its content providers; may not be copied or distributed; and is not warranted to be accurate, complete or timely. Neither Morningstar nor its content providers are responsible for any damages or losses arising from any use of this information. Reference to certain securities and financial instruments is for illustrative purposes to highlight stocks that are or have been included in the portfolios of funds in the Carmignac range. This is not intended to promote direct investment in those instruments, nor does it constitute investment advice. The Management Company is not subject to prohibition on trading in these instruments prior to issuing any communication. The portfolios of Carmignac funds may change without previous notice. Past performance is not necessarily indicative of future performance. Performances are net of fees (excluding possible entrance fees charged by the distributor). The return may increase or decrease as a result of currency fluctuations, for the shares which are not currency-hedged. The decision to invest in the promoted funds should take into account all their characteristics or objectives as described in their respective prospectus. Carmignac Portfolio refers to the sub-funds of Carmignac Portfolio SICAV, an investment company under Luxembourg law, conforming to the UCITS Directive. The Funds are common funds in contractual form (FCP) conforming to the UCITS Directive under French law. Access to the Funds may be subject to restrictions with regard to certain persons or countries. This material is not directed to any person in any jurisdiction where (by reason of that person's nationality, residence or otherwise) the material or availability of this material is prohibited. Persons in respect of whom such prohibitions apply must not access this material. Taxation depends on the situation of the individual. The Funds are not registered for retail distribution in Asia, in Japan, in North America, nor are they registered in South America. Carmignac Funds are registered in Singapore as restricted foreign scheme (for professional clients only). The Funds have not been registered under the US Securities Act of 1933. The Funds may not be offered or sold, directly or indirectly, for the benefit or on behalf of a U.S. person, according to the definition of the US Regulation S and/or FATCA. The Funds present a risk of loss of capital. The risk, fees and ongoing charges are described in the KID (Key Information Document). The prospectus, KID, NAV and annual reports are available at www.carmignac.com, or upon request to the Management Company. The KID must be made available to the subscriber prior to subscription. • In Switzerland, the prospectus, KID and annual reports are available at www.carmignac.ch, or through our representative in Switzerland, CACEIS (Switzerland), S.A., Route de Signy 35, CH-1260 Nyon. The paying agent is CACEIS Bank, Montrouge, succursale de Nyon/Suisse, Route de Signy 35, 1260 Nyon. The KID must be made available to the subscriber prior to subscription.

The Management Company can cease promotion in your country anytime. Investors have access to a summary of their rights in French, English, German, Dutch, Spanish, Italian at the following link (paragraph 6 "Summary of investor rights"): https://www.carmignac.com/en_US/article-page/regulatory-information-1788.

CARMIGNAC GESTION - 24, place Vendôme - F-75001 Paris - Tel : (+33) 01 42 86 53 35 Investment management company approved by the AMF – Public limited company with share capital of € 13,500,000 - RCS Paris B 349 501 676

CARMIGNAC GESTION Luxembourg - City Link - 7, rue de la Chapelle - L-1325 Luxembourg - Tel : (+352) 46 70 60 1 Subsidiary of Carmignac Gestion. Investment fund management company approved by the CSSF – Public limited company with share capital of € 23,000,000 - RC Luxembourg B 67 549